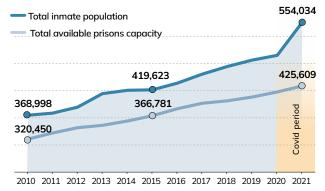
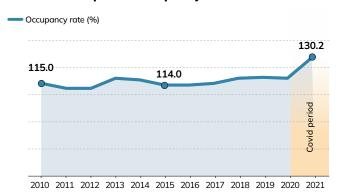
## Figure 19: Occupancy rate in Indian prisons

The following graphs shows the rising prison populations across states and the inevitably rising national occupancy rates over the decade.

## 19a. India: Prisons capacity and population

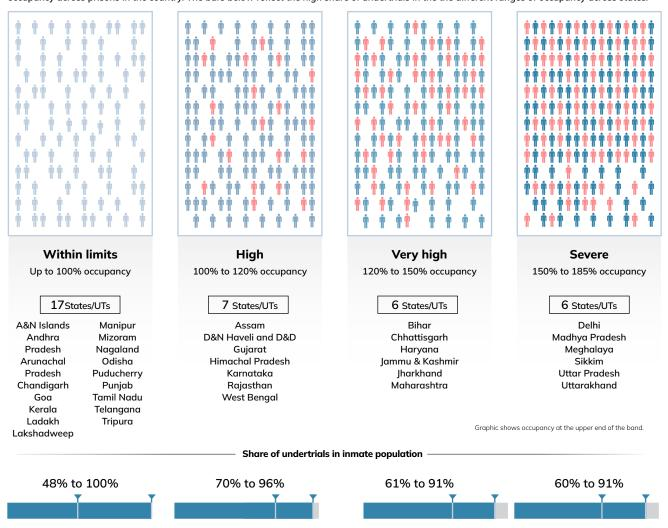


## 19b. National prison occupancy



## 19c. Prison occupancy and undertrials as of December 2021

The United Nations Office on Drugs and Crime (UNODC) classifies 120% overcrowding as 'critical' and 150% as 'extreme.' This table maps the occupancy across prisons in the country. The bars below reflect the high share of undertrials in the the different ranges of occupancy across states.



Note: States/Union Territories arranged in alphabetical order within category. Source: Prison Statistics India